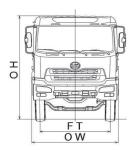


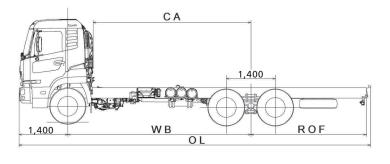


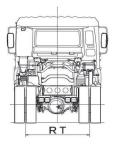
STANDARD SPECIFICATION

Model		CW 26 370		CW 26 410	
Model Description		6×4 Freight Cargo 270 kW		6×4 Freight Cargo 300 kW	
		Short Wheelbase	(Long Wheelbase)	Short Wheelbase	Long Wheelbase
Manufacturer's Code		CWB6BLPHNN/CWB6BLPHLN	CWB6BLSHNN/CWB6BLSHLN	CWB6BLPHNP/CWB6BLPHLP	CWB6BLSHNP/CWB6BLSHLP
Steering Position			RHA	/LH	
Drive System			6>	< 4	
Weights					
GVW	(kg)	26,000			
Front Axle Capacity	(kg)	6,500			
Rear Axle Capacity	(kg)	21,000			
Chassis with Cab	(kg)	8,395	8,470	8,485	8,555
On Front Wheels	(kg)	4,460	4,485	4,530	4,555
On Rear Wheels	(kg)	3,935	3,985	3,955	4,000
Dimensions					
Wheelbase (WB)	(mm)	5,265	5,765	5,265	5,765
Overall Length (OL)	(mm)	10,105	10,925	10,105	10,925
Overall Width (OW)	(mm)	2,490			
Overall Height (OH)	(mm)	2,960			
Front Tread (FT)	(mm)	2,025			
Rear Tread (RT)	(mm)		1,8	335	
Rear Overhang to Frame End (ROF)	(mm)	3,320	3,640	3,320	3,640
Cab back to Rear Axle Center (CA)	(mm)	4,535	5,035	4,535	5,035
Minimum Turning Radius	(m)	9.5	10.3	9.5	10.3
Engine					
Model		UD Trucks GH13 (EURO3)			
Туре		Direct injection, water cooled, in-line 6-cylinder diesel engine, turbocharged with intercooler			ed with intercooler
Fuel System		Direct injection, unit injector			
Displacement	(cm³)	12,777			
Bore × Stroke	(mm)	131×158			
Output		270 kW (362 HP)/1,500-1,800 rpm 300 kW (402 HP)/1,400-1,800 rpm		/1,400-1,800 rpm	
Torque		1,754 Nm/950-1,450 rpm		2,040 Nm/1,050-1,400 rpm	
Engine Brake		Exhaust Brake (Optional: Extra Engine Brake 290 kW/2,300 rpm)			
Brake System					
Service Brake		Full air, dual air line system, wedge type			
Parking Brake		Spring brakes fitted on the rear-front axle and rear-rear axle			
Transmission & Others					
Model		UD Trucks MTS75D (Optional: UD Trucks MPR90A)		UD Trucks MRT25B	
Туре		7-speed manual (9-speed manual)		12-speed manual	
Final Ratio		5.143 (4.333) 3.727			
Tire		10.00R20			
Max. Speed	(km/h)	124 (124) 133		33	
Max. Gradeability (tan@at G	VW 26,000 kg)	0.433 (0.591) 0.636			
Clutch		Dry single plate, 430 mm diameter hydraulically operated			
Fuel Tank Capacity	(liter)	200 (Optional: 300, 400, 600)			

Dimensions and weights are calculated under standard specifications. The weights include oil, coolant and fuel, exclude tools and spare wheel.







TRANSMISSION

Model		UD TRUCKS MTS75D	UD TRUCKS MPR90A	UD TRUCKS MRT25B	
Туре		Seven forward speeds and one reverse, synchromesh on 2nd to 7th gears, con- stantmesh on 1st and reverse gears	Nine forward speeds and one reverse, synchromesh on 2nd to 9th and reverse gear, constantmesh on 1st gear	Twelve forward speeds and two reverses, synchromesh on forward gears constantmesh on reverse gears	
				(LOW)	(HIGH)
	1st	6.710	10.164	10.278	8.336
	2nd	4.442	6.582	6.298	5.108
	3rd	2.458	4.673	3.649	2.959
	4th	1.459	3.388	2.236	1.813
Gear Ratios	5th	1.000	2.544	1.464	1.187
	6th	0.758	1.942	1.000	0.811
	7th	0.633	1.379	-	-
	8th	-	1.000	-	-
	9th	-	0.751	-	-
	Rev.	6.710	10.164	9.160	7.429
Gear Shift		Mechanical remote control with power assistance			

FINAL RATIO

Transmission Model	UD TRUCKS MTS75D	UD TRUCKS MPR90A	UD TRUCKS MRT25B
Final Ratio by Transmission *Standard Ratio	4.875	4.111	3.545
	5.143*	4.333*	3.727*
	5.571	4.625	4.111
	5.857	4.875	4.333

PTO

Transmission Model	UD TRUCKS MTS75D	UD TRUCKS MPR90A	UD TRUCKS MRT25B
Output Torque 1	490 Nm		
Reduction Ratio	1.118	1.071	L: 1.189 H: 0.965
Output Torque 2	981 Nm		
Reduction Ratio	0.990		

FEATURES

Item		CW 26 370 / CW 26 410	Notes
	Power Windows	Standard	For both driver and assistant seat
	Cigarette Lighter	Standard	24 v type
	Curtain Rail (Bed Room only)	Standard	
	Curtain	Optional	
	Carpet (Cloth)	Optional	Standard spec is Vinyl
	Center Console Box	Optional	Limited for 2 passengers
	Center Seat	Optional	For 3 passengers
Cabin Interior	Driver's Seat - Air Suspension	Optional	
Cabin interior	Sunvisor for Assistant Seat	Optional	Driver's seat sunvisor is included in standard
	Center Door Lock	Optional	
	Air Conditioner	Optional	
	Radio	Optional	
	Radio and CD Player	Optional	
	Speed Limiter	Optional	Three versions: 80 km/h, 90 km/h, 100 km/h
	Tachograph	Optional	
	Fire Extinguisher	Optional	
	Fog Lamp	Standard	White color light
	Rotary Beacon Lamp	Optional	Yellow color light
Cabin Exterior	Front Air Dam Bumper	Optional	
	Radiator Protector	Optional	Front under cover
	Rear View Combination Mirrors	Optional	
Chavin	Fuel Tank Capacity 300-liter	Optional	Main tank 300-liter
	Fuel Tank Capacity 400-liter	Optional	Main tank 200-liter + sub tank 200-liter
	Fuel Tank Capacity 600-liter	Optional	Main tank 300-liter + sub tank 300-liter
Chassis	Fuel Tank Cap with Key	Optional	
	Tool Box	Optional	
	Tire Inflator	Optional	

Specifications and options may differ depending on each country due to regulations or special requirements.

Dimensions and devices may be changed without prior notice. Please contact your nearest UD Trucks dealer for further details.

